

Office of Planning & Research

## Fall 2019

# Fourteenth-Day Enrollment Report

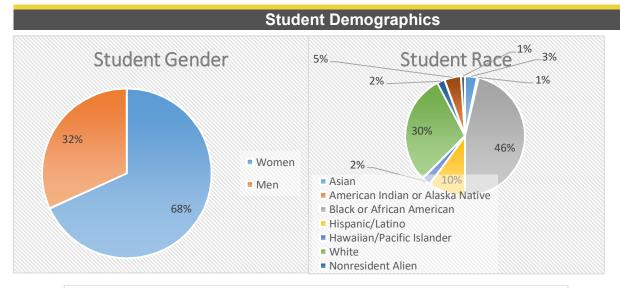


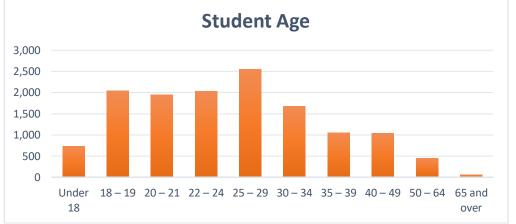
Prepared by the Office of Planning & Research 9/9/2019

# Table of Contents

	page no.
Student Demographics Gender Ethnicity Age	1
General Statistics Full-time/Part-time Status Scheduled Credit Hours/ FTE's Campus	2
Enrollment by Admission Status	3
Enrollment by Classification	3
Enrollment by Division	4
Enrollment by Award	4
Enrollment by Course Location, SCH	5
Top Ten Most Popular Majors	6
College-wide Enrollment by Program	7

### 9/9/2019

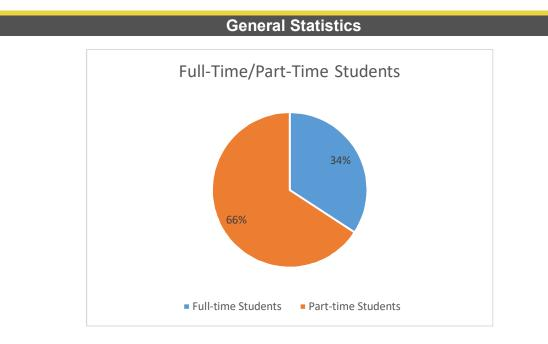


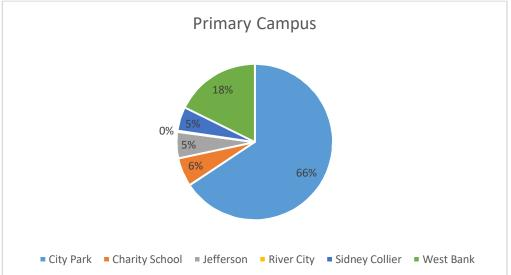


	Fall 2019	
Gender & Race	Number	Percent
Women	9,267	68%
Men	4,319	32%

Asian	437	3%
American Indian or		
Alaska Native	61	0%
Black or African American	6,295	46%
Hispanic/Latino	1,377	10%
Hawaiian/Pacific Islander	328	2%
White	4,043	30%
Nonresident Alien	287	2%
Two or More Races	600	4%
Race & Ethnicity Unknown	158	1%
Total	13,586	100%

	Fall 2019		
Age	Number	Percent	
Under 18	733	5%	
18 – 19	2,041	15%	
20 – 21	1,942	14%	
22 – 24	2,032	15%	
25 – 29	2,552	19%	
30 – 34	1,673	12%	
35 – 39	1,056	8%	
40 – 49	1,042	8%	
50 – 64	452	3%	
65 and over	63	0%	
Total	13,586	100%	
Average Age	27.4		

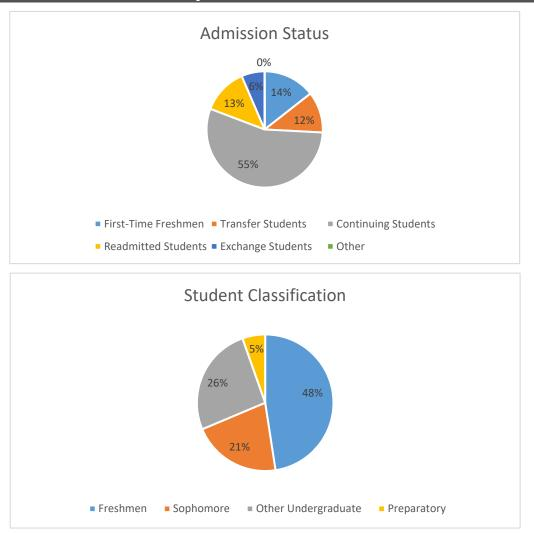




	Fall 2019	
Full-Time/Part-Time Status	Number	Percent
Full-time Students	4,651	34%
Part-time Students	8,935	66%

SCH	123,286	
FTE (based on 12 SCH)	10,274	
Total Credit Enrollment	13,586	100%

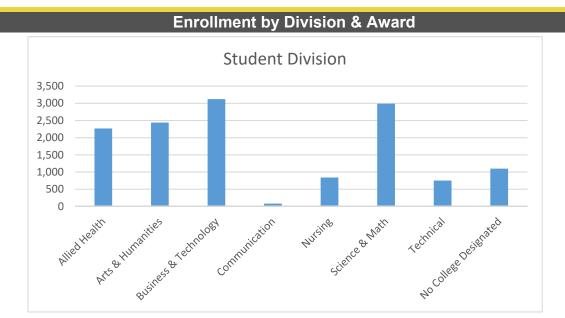
	Fall	Fall 2019	
Campus	Number	Percent	
City Park	8,926	66%	
Charity School	808	6%	
Jefferson	736	5%	
River City	39	0%	
Sidney Collier	673	5%	
West Bank	2,404	18%	
Enrollment	13,586	100%	

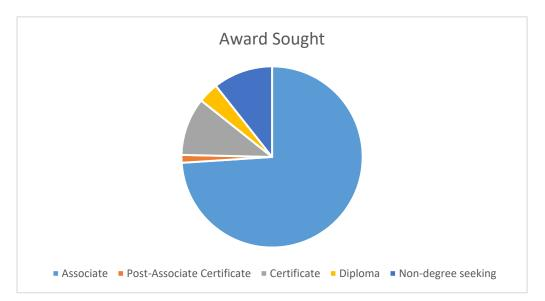


Enrollment b	y Admission S	Status &	Classification
--------------	---------------	----------	----------------

	Fall 2019	
Admission Status	Number	Percent
First-Time Freshmen	1,958	14%
Transfer Students	1,552	11%
Continuing Students	7,464	55%
Readmitted Students	1,734	13%
Exchange Students	871	6%
Other	7	0%
Total	13,586	100%

	Fall 2019	
Classification	Number	Percent
Freshmen	6,464	48%
Sophomore	2,863	21%
Other Undergraduate	3,527	26%
Preparatory	732	5%
Total	13,586	100%

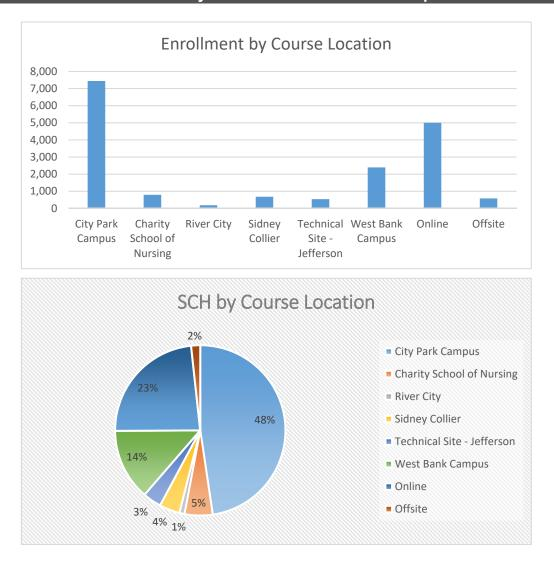




	Fall 2019	
Division	Number	Percent
Allied Health	2,267	17%
Arts & Humanities	2,440	18%
Business & Technology	3,121	23%
Communication	82	1%
Nursing	839	6%
Science & Math	2,988	22%
Technical	751	6%
No College Designated	1,098	8%
College Total	13,586	100%

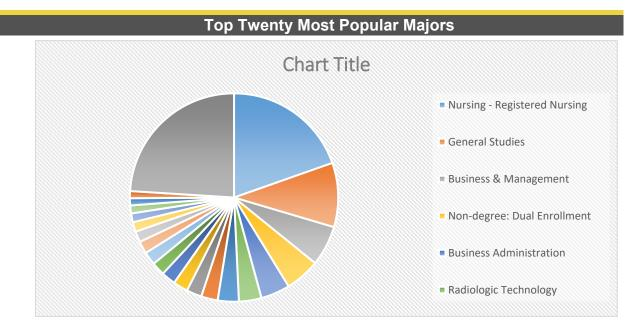
	Fall 2019	
Award	Number	Percent
Associate	10050	74%
Post-Associate Certificate	189	1%
Certificate	1404	10%
Diploma	497	4%
Non-degree seeking	1446	11%
College Total	13,586	100%

## **Enrollment by Course Location/Class Campus**



Fall 2019	Enrollment by Course Location		SCH by Course Location	
Campus	Number	Percent	SCH	Percent
City Park Campus	7,438	42%	58,749	48%
Charity School of Nursing	792	5%	6,560	5%
River City	181	1%	1,210	1%
Sidney Collier	677	4%	4,785	4%
Technical Site - Jefferson	537	3%	4,351	4%
West Bank Campus	2,394	14%	16,693	14%
Online	5,001	28%	28,810	23%
Offsite	580	3%	2,124	2%
College Total	17,600	100%	123,282	100%

Because students may enroll in courses at multiple locations, the combined figure is more than the headcount total.



Top Twenty Most Popular Majors	Fall 2019		
Top Twenty Most Popular Majors	Number	Percent	
Nursing - Registered Nursing	2665	19.6%	
General Studies	1355	10.0%	
Business & Management	848	6.2%	
Non-degree: Dual Enrollment	733	5.4%	
Business Administration	616	4.5%	
Radiologic Technology	475	3.5%	
Criminal Justice	445	3.3%	
Undecided	348	2.6%	
Accounting	322	2.4%	
Physical Therapy Assistant	311	2.3%	
Nursing - Practical Nursing	301	2.2%	
Care & Development of Young Children	282	2.1%	
Computer Information Tech	277	2.0%	
Transfer Degree - A.S.	261	1.9%	
Non-degree Seeking, No Major	229	1.7%	
Transfer Degree - A.A.	203	1.5%	
Visual Communications-Graphic Design	185	1.4%	
Culinary Arts	168	1.2%	
Automotive Tech/Mech	151	1.1%	
Teaching Grades 1-5	150	1.1%	
Other Majors	3,261	24.0%	
Total	13,586	100%	

# College-wide Enrollment by Program

Programs of Study	
<u> </u>	Fall 2019
English as a Second Language - DE	120
English as a Second Language - N	16
Non-degree Seeking, No Major	229
Non-degree: Dual Enrollment	733
Undecided	348
Uncommitted Students	1,446
A+ Certification	1
Application Programming	1
Computer Information Tech	277
Computer Network Tech	118
Information Security/Assur	3
Information Tech Support	2
Web Site Design	22
Computer & Information Science	424
Barber-Styling	42
Cosmetology	106
Culinary Arts	168
Culinary Management	14
Entry Level Line Cook	10
Funeral Service Education	136
Pastry Arts	25
Personal & Culinary Services	501
Teaching Grades 1-5	150
Education	150
Archit/Design Construct Tech	70
AutoCAD	4
Civil & Construction Applied Engin	49
Design & Drafting Technology	66
Elect Engineering Technology	126
Electronics Service Technology	32
Instrumentation and Control	25
Engineering Technologies	372
American Sign Language Interp	82
Foreign Languages, Literatures	82
Care & Development of Young Chi	282
Child Development Associate	2
Family & Consumer/Human Scie	284

Programs of Study	
Frograms of Study	Fall 2019
General Studies	1,355
Transfer Degree - A.A.	203
Transfer Degree - A.S.	261
Liberal Arts & Sciences, Genera	1,819
Science Laboratory Technology	44
Science Technologies/Technicia	44
Criminal Justice	445
Fire Science Technology	45
Homeland Security, Law Enforc	490
Carpentry	23
Electric Line Helper	4
Electrical Technology	0
Electrician: Commercial	36
Electrician: Residential	93
Electrician: Small Industrial	11
Marine/Maintenance Electrical Ap	1
Pipefitter Apprentice	0
Painter Apprentice	0
Residential Construction	21
Construction Trades	189
AC: Certified HVAC Technician	81
AC: Master HVAC/R Technician	48
Automotive Tech/Mech	151
Computer Electronics Service	25
Industrial Maintenance Tech	13
Motor Veh Maint & Light Repair	1
Mechanic & Repair Technologie	319
Machine Tool Technology	25
Precision Machining	0
Sheetmetal Apprentice	0
Welding	95
Precision Production	120
Digital Photography	21
Fine Arts	0
Interior Design	0
Kitchen and Bath Design	0
Visual Communications-Graphic D	185
Visual & Performing Arts	206

# College-wide Enrollment by Program

Programs of Study	
	Fall 2019
Certified Nursing Assistant	3
Diagnostic Medical Sonography	121
Dialysis Technician	2
EKG Technician	
EMT - Basic	12
EMT - Paramedic	87
Health Information Technology	79
Massage Therapy	36
Medical Coding	95
Medical Laboratory Technician	120
Medical Registration Specialist	44
Nuclear Medicine Technology	22
Nursing - Practical Nursing	301
Nursing - Registered Nursing	2,665
Occupational Therapy Assistant	138
Ophthalmic Medical Assistant	19
Pharmacy Technician	124
Phlebotomy Technician	5
Physical Therapy Assistant	311
Polysomnographic Technology	26
Radiation Therapy	46
Radiologic Technology	475
Respiratory Care Technology	94
Surgical Technology	144
Veterinary Technology	131
Health Professions & Programs	5,102
Accounting	322
Accounting Office Assistant	39
Administrative Office Technology	0
Business & Management	848
Business Administration	616
Entrepreneurship	39
Hospitality Management	102
Human Resources	30
Logistics Technology	7
Real Estate	31
Retail Management	4
Business, Management, Marketi	-
Total	13,586

#### **Suggested Citation**

Fourteenth-Day Enrollment Report Fall 2019, September 2019. (Office of Planning and Research), Delgado Community College, New Orleans.

#### **Content Contact**

Brian Auriti, MLIS Research Manager, Institutional Research <u>baurit@dcc.edu</u>

The Office of Planning and Research's staff provide the administration, faculty, and staff with data resources for use in decision making, assessment, and institutional effectiveness

Additional resources Statistical Reports in Docushare: http://docushare3.dcc.edu/docushare/dsweb/View/Collection-79

Office Webpage: http://www.dcc.edu/administration/offices/research/institutional-research/default.aspx